Make Your Own Dress-Up Masks

Disguise yourself as Wulfie or Libby with these great masks.

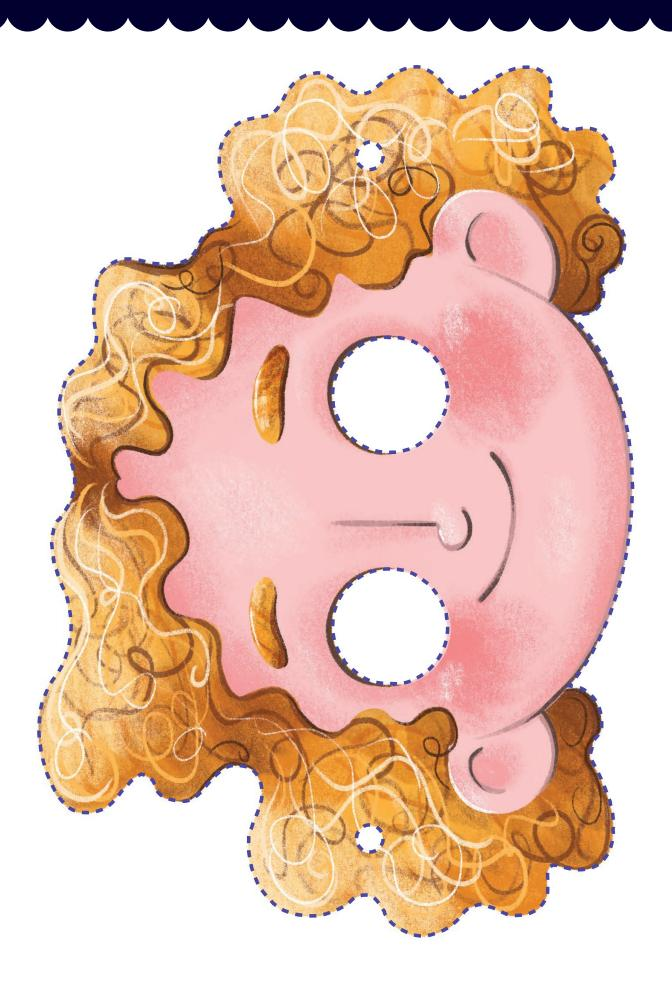
How to make your dress-up mask:

- 1. Cut around the dotted lines (be careful and ask a grown-up for help)
- 2. Push a piece of string or elastic through the holes and tie it behind your head, or you could glue a lolly stick to the bottom and hold it
- **3.** Now you're ready to take the stage as Wulfie or Libby!



OUT NOW!







Colour with Wulfie

Wulfie's drawn this picture of what he and Libby did today. But he's lost Libby's colouring pencils. Help by colouring in this drawing, the wackier the better!








Wulfie Wordsearch

Can you find these words from Wulfie: Stage Fright?

Р	R	L	ı	0	ı	L	Н	С	L	Α	W	S	L
R	Е	Υ	U	ı	ı	S	Н	R	I	N	К	N	E
0	L	В	Α	Α	К	ı	N	0	R	E	V	E	N
W	Р	В	F	R	ı	E	N	D	S	Н	ı	Р	ı
L	R	ı	0	Y	В	U	L	L	I	E	S	Р	W
F	U	L	R	E	R	0	L	Р	X	E	F	S	F
N	Р	L	0	Т	N	М	S	E	М	I	L	Υ	R
S	0	E	I	S	М	Α	R	Α	Т	Н	0	N	F
Т	E	L	S	Т	Α	G	E	F	R	I	G	Н	Т
R	ı	R	K	G	R	0	Т	N	E	V	N	I	R
U	F	L	0	W	D	Α	В	G	I	В	L	G	E
N	P	L	Α	Υ	В	w	U	L	F	I	E	0	X
K	Т	Н	G	I	L	N	0	0	М	R	М	Н	0
S	М	E	L	L	Υ	S	0	С	K	S	N	S	S



PLAY STAGE FRIGHT **MARATHON SMELLY SOCKS PURPLE SHRINK VERONIKA CLAWS BULLIES MOONLIGHT WULFIE PROWL LIBBY INVENTOR REX BIG BAD WOLF TRUNK EXPLORER**



Answers

P	R	L	ı	0	ı	L	Н	С	L	Α	W	S	L
R	E	Y	U	ı	ı	S	Н	R	ı	N	K	N	E
О	L	В	Α	A	K	ı	N	0	R	E	V	E	N
w	Р	В	F	R	ı	Е	N	D	S	Н	I	Р	ı
L	R		0	Y	В	U	L	L	I	E	S	Р	W
F	U	L	R	E	R	0	L	Р	X	ш	F	S	F
N	Р	L	0	Т	N	M	S	Е	М	ı	L	Y	R
S	0	E	ı	S	M	Α	R	Α	Т	Н	0	N	F
T	E	L	S	Т	Α	G	Е	F	R	ı	G	Н	T
R	ı	R	К	G	R	0	Т	N	E	V	N		R
U	F	L	0	W	D	Α	В	G	_	В	L	G	E
N	Р	L	Α	Υ	В	W	U	L	F	ı	E	0	x
K	T	Н	G	I	L	N	0	0	M	R	М	Н	0
S	М	E	L	L	Υ	S	0	С	K	S	N	S	S





How to be a Wulfen

Wulfie is excellent at teaching Libby how to act like a wulfen for her school play. You can practise being a wulfen at home with Wulfie's helpful guide!

Prowl

Lock your eyes on your prey. Then slowly take small steps forward, listening and watching carefully.

Stalking Walk

Put your nose low to the ground to pick up the scent. Then walk purposefully with your ears pricked up and your shoulders back, taking big long steps.

Puffing Up

Wulfens like to puff up their chests to make themselves even bigger as they grow. To do this you need to think big thoughts! You are filling up the whole room! The whole house! Your head is popping through the roof! Take a big deep breath to puff out your chest and watch your enemies cower!

Flexing of Claws

Bring your elbows up in line with your shoulders and face both palms outward. Then curl your fingers in towards your palms, and flick your fingers outwards with an intimidating ZWWWIIIIINNNNGGG noise.





Roar

Frightening Fearsome Move


This is the scariest move a wulfen can do! Begin with a prowl, then a stalking walk. Puff yourself up as big as you can, flex your claws, let out a mighty roar, bend your knees, stretch out your arms in front of you, pull the air towards you with your fingers and then crouch down to the ground as quickly as you can while letting out your best snarl.



Silly Tasks List

Wulfie needs suggestions for activities to keep him out of mischief when Libby goes to school. You can join in here!





OUT NOW!





Act Out a Scene

Below you'll find the final scene from Libby's class play, *The Big Bad Wolf Learns*His Lesson, for you to act out with your friends!

NARRATING MOUSE:

Friends, we have nearly reached the end of this story. I do hope the ending won't be gory!

SMOG MONSTER: (In a big booming voice) Now the time has come for me to stop spreading my smog here and there and everywhere! This is the climax of the play, you see, and we all need to be able to see very clearly indeed! (Runs off of the stage)

NARRATING MOUSE:

Now that the first little pig in the house made of straw and the second little pig in the house made of sticks had been snapped up in the wolf's ferocious jaw the third little pig in the house made of bricks was worried about the grim future he saw.



PIG NUMBER THREE: Oh no! Whatever shall I do? My brother and sister have been eaten by this horrible wolf! I hope that my brick house will hold though I can't stay inside forever! I better get home quickly before he comes back! (*Begins to hurry away*)

(BIG BAD WOLF enters stage left)

BIG BAD WOLF: Remember me? (*Points sharp claw*)

You've spoken about me often enough. About my yellow teeth and my long claws. I must say I'm flattered.

(Stalks across stage and snarls)

Of course, I ate your brother and sister. I ate lots of tasty little pigs and now ... And now ... (Sits down, puts pig's head in lap and howls)

Your fear has changed me. The way you cowered makes me realise I no longer want people to be afraid of me and I no longer want to be a bad-tempered bully. That taste of power, the glory in their terror, is gone. From now on (*Sighs*) I shall be a vegetarian wolf.

Write Your Own Play Scene

Use the space below to write your own scene for *The Big Bad Wolf Learns His Lesson*. You can include any of the characters from the play:

The Big Bad Wolf Pig Number One Pig Number Two

Pig Number Three Smog Monster

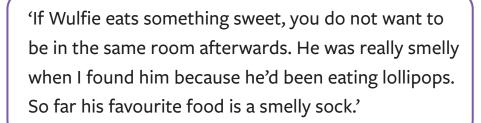
You might want to think about:

- where the scene takes place
- how the characters move and react, both when they are speaking and when they are silent
- how the characters speak (do they whisper, snarl or shriek, for example)
- what is the main thing that needs to happen in your scene?





Draw Wulfie's Favourite Foods



Stop Wulfie from eating anything sweet by drawing all the smelliest, grossest things you can think of. Then he can smell his best!







What does Lupuslandia Look Like?

Lupuslandia is the magical world where wulfen come from. But what might it look like? Use the lines below to describe what you think Wulfie's home would be like.

VULFIE OUT				
nagt. *Fright.				
nagt. *Fright.	WULFIE			
	STATE *FDIOUT			
OUT	STHEET VICTUR			
OUT			 	
	The second second	ALIT		
		OUI		

Lindsay J Sedgwick

